

**BERG Ultim Elite + Safety Net** 

**BERG Ultim Elite FlatGround + Safety Net** 

**BERG Ultim Elite FlatGround** 

BERG Ultim Elite FlatGround + AeroWall BLK&GRY

**Challenging** for every **jumper** 



## 

#### The very best trampoline

Of all the trampolines, you can make the best jumps on the BERG Ultim Elite. This trampoline has been specially designed for learning and performing the coolest and newest tricks. The trampoline is 5x3 metres, which means you have an enormous amount of jumping space! Just like the Olympic trampolines, this Ultim Elite is rectangular in shape. This means that you can make superfine jumps over the entire length and width of the trampoline. A rectangular trampoline also gives you more control over the jumps that you make.

The AirFlow jumping mat and the TwinSpring springs ensure that you can make extra high and supple jumps. The Ultim Elite has been designed with care, which has resulted in a very safe trampoline.

In this productsheet you can find information about:

- 1. The rectangular shape
- 2. The protective edge
- 3. The jump mat
- 4. The springs
- 5. The frame
- 6. Safety Net DLX XL
- 7. AeroWall BLK&GRY

#### **WARRANTY**



\* On registration at bergtoys.com/registration

In this productsheet: Model, size and colour subject to change. Printing and typesetting errors reserved.



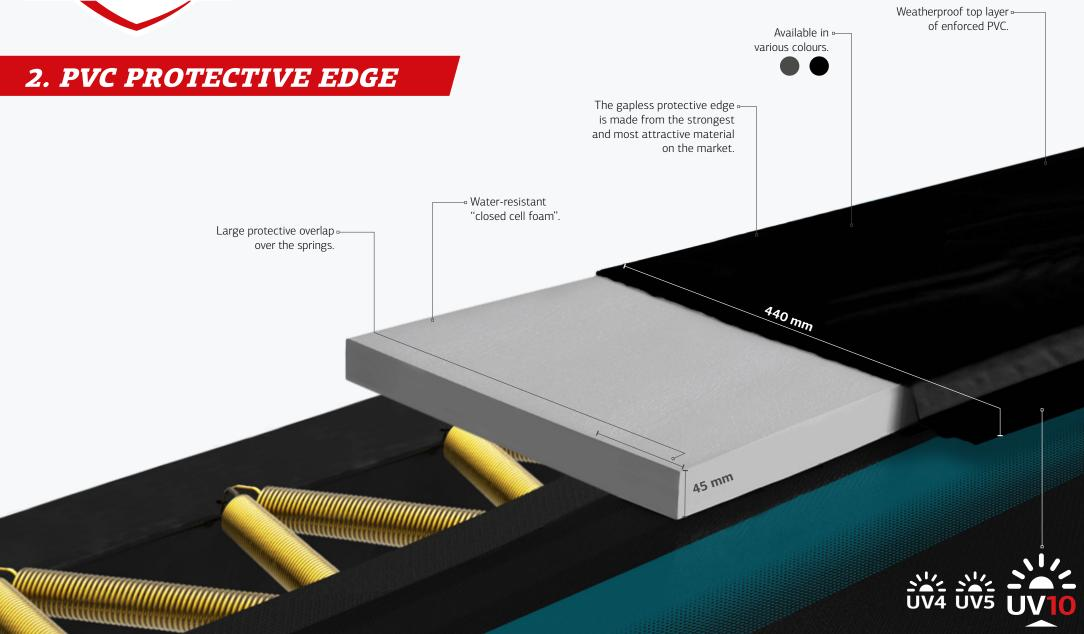


## 1. THE RECTANGULAR SHAPE

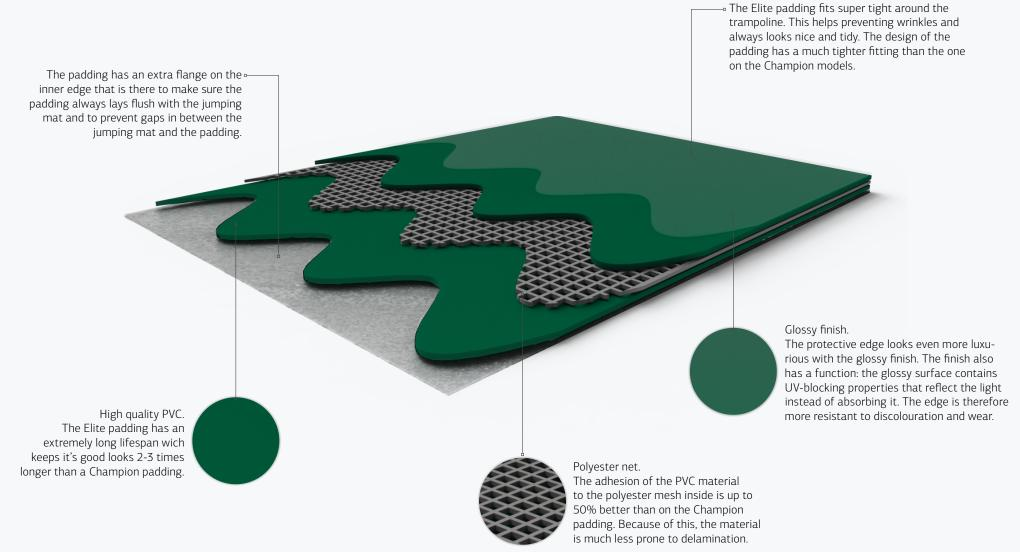
On a rectangular trampoline you can jump over the entire length. The jumps that you make on a rectangular trampoline are more controlled. That's why rectangular trampolines are used by top performers at the Olympic Games.














### 3. AIRFLOW

Higher jumps mean more fun. We have developed the AirFlow technique to enable you to make higher jumps. This jumping mat allows 50% more air permeation compared with a standard jumping mat. Good airflow ensures less resistance while jumping, which is why you can make higher jumps.



The jumping mat of the Ultim Elite has a large overlap over the springs with a special band sewn onto it to prevent it from curling up.

The blue marked edge is there to give a distinctive contrast between the jumping mat and the protective padding.

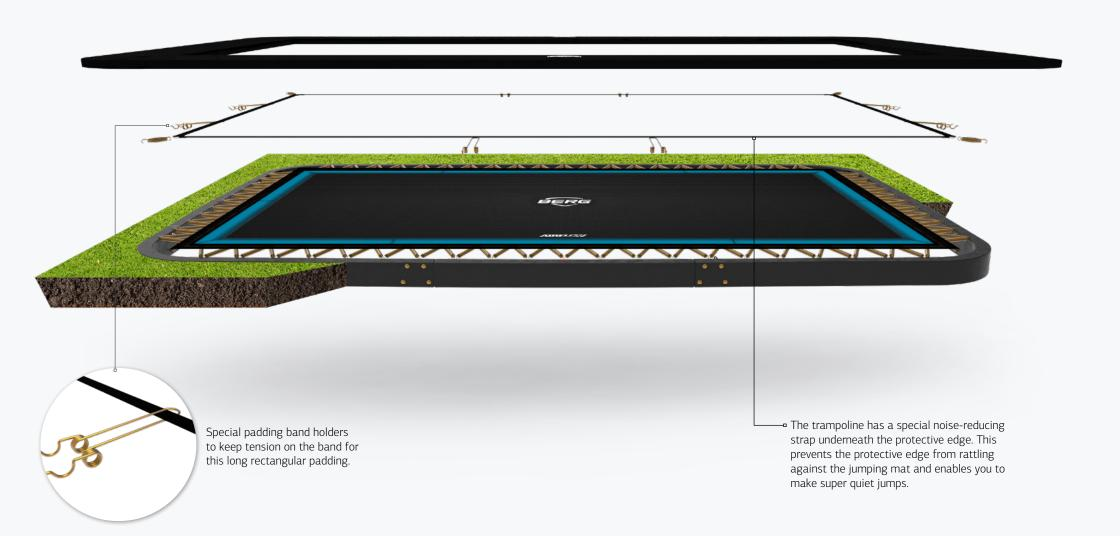




The AirFlow product innovation is only available on the BERG Champion and BERG Elite lines.










### 4. TWINSPRING GOLD

The perfect jump area is that optimal part of the jump mat which results in the best jump experience. Jumping outside of this area results in a sense of feeling as if you are being pushed towards the inner part of the trampoline. Trampolines comprising of TwinSpring Gold Springs are mounted in the shape of a "V". This allows for a larger perfect jump area compared to trampolines that are sold with a conventional spring.

Another advantage? Due to the angled positioning of the TwinSpring Gold, the springs are longer in length without compromising the size of the jump mat. This results in a safer trampoline that optimizes jumping pleasure!








### 5. FRAME

The rectangular tubular frame is very strong (140 mm  $\times$  80 mm) and of high quality. As a result, the trampoline remains stationary and noiseless.

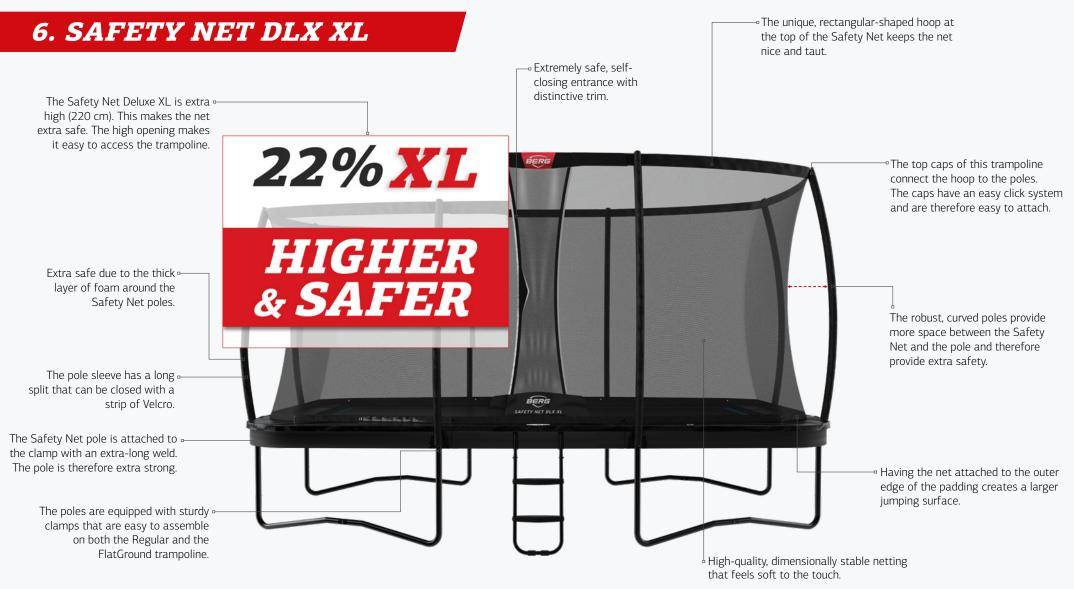
The patented frame is easy to assemble and install.













## 7. AEROWALL BLK&GRY


The unique AeroWall BLK&GRY is designed for practising (extreme) tricks by professional jumpers. The material that is used has the unique drop stitch technology that causes the wall to be surprisingly sturdy.

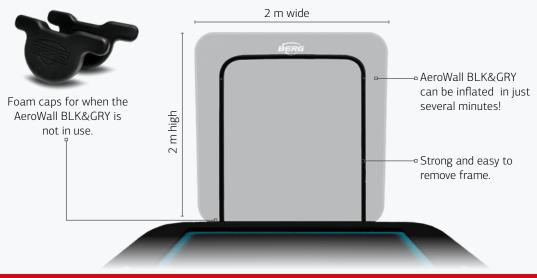
The wall is inflated and then attached to a strong and solid frame. This makes the wall very sturdy and suitable for jumping against. The inflatable Wall can easily be installed and removed in less than a minute work. When the frame is removed as well, the openings for the frame can be closed with special designed foam caps.













# BERG L JLTIM ELITE

The very best trampoline



#### **BERG** Regular + Safety Net





If you prefer not to dig a hole in your garden, a high trampoline is a good choice. A high trampoline is easy to install and move around. A high trampoline is also clearly visible in your garden.



#### **BERG** FlatGround + Safety Net





A FlatGround trampoline integrates seamlessly with your garden. This is because the protective edge of the trampoline is completely level with the garden. This ensures a very easy step-on. The Safety Net ensures that every user can jump safely.



#### BERG FlatGround







A FlatGround trampoline integrates seamlessly with your garden. This is because the protective edge of the trampoline is completely level with the garden. This makes the trampoline unobtrusive and very easy to step onto.





## BERG LILTIM ELITE

The very best trampoline











| Article<br>number | EAN - Code    | Product name   | Package 1   | Package 2   | Package 3   | Package 4   | Dimensions<br>in cm | Number<br>of springs | Entrance<br>height<br>in cm | Test-<br>weight<br>in kg | Max<br>user weight<br>in kg | Total height<br>trampoline<br>in cm | Safety Net<br>height<br>in cm |
|-------------------|---------------|--|-------------|-------------|-------------|-------------|---------------------|----------------------|-----------------------------|--------------------------|-----------------------------|-------------------------------------|-------------------------------|
| 32.45.95.30       | 8715839071559 | BERG Ultim Elite Regular 500 Grey + Safety Net DLX XL        | 32.49.15.90 | 32.49.15.30 | 32.45.15.90 | 35.72.55.10 | 500x300             | 128                  | 95                          | 600                      | 120                         | 315                                 | 220                           |
| 32.45.95.40       | 8715839071542 | BERG Ultim Elite Regular 500 Black + Safety Net DLX XL       | 32.49.15.90 | 32.49.15.40 | 32.45.15.90 | 35.72.55.10 | 500x300             | 128                  | 95                          | 600                      | 120                         | 315                                 | 220                           |
| 32.41.95.30       | 8715839071535 | BERG Ultim Elite FlatGround 500 Grey + Safety Net DLX XL     | 32.49.15.90 | 32.49.15.30 | 35.72.55.10 | -           | 500x300             | 128                  | 0                           | 600                      | 120                         | 220                                 | 220                           |
| 32.41.95.40       | 8715839071528 | BERG Ultim Elite FlatGround 500 Black + Safety Net DLX XL    | 32.49.15.90 | 32.49.15.40 | 35.72.55.10 | -           | 500x300             | 128                  | 0                           | 600                      | 120                         | 220                                 | 220                           |
| 32.41.25.31       | 8715839071511 | BERG Ultim Elite FlatGround 500 Grey                         | 32.49.15.90 | 32.49.15.30 | -           | -           | 500x300             | 128                  | 0                           | 600                      | 120                         | 0                                   | -                             |
| 32.41.25.41       | 8715839071504 | BERG Ultim Elite FlatGround 500 Black                        | 32.49.15.90 | 32.49.15.40 | -           | -           | 500x300             | 128                  | 0                           | 600                      | 120                         | 0                                   | -                             |
| 32.41.45.32       | 8715839072518 | BERG Ultim Elite FlatGround 500 Grey + AeroWall 2x2 BLK&GRY  | 32.49.15.90 | 32.49.15.30 | 35.81.24.30 | -           | 500x300             | 128                  | 0                           | 600                      | 120                         | 0                                   | -                             |
| 32.41.45.42       | 8715839072525 | BERG Ultim Elite FlatGround 500 Black + AeroWall 2x2 BLK&GRY | 32.49.15.90 | 32.49.15.40 | 35.81.24.30 | -           | 500x300             | 128                  | 0                           | 600                      | 120                         | 0                                   | -                             |
|                   |               |  |             |             |             |             |                     |                      |                             |                          |                             |                                     |                               |




# BERG [\_]LTIM ELITE ACCESSORIES

### The very best trampoline

| Accessory            | Art. nr.    | Product weight | Product weight + box | Box size in cm |
|----------------------|-------------|----------------|----------------------|----------------|
| BERG Ladder Platform | 35.90.03.00 | 2.8 kg         | 3.9 kg               | 56x14x54       |







# BERG [\_]LTIM ELITE ACCESSORIES

#### The very best trampoline

| Accessory                                | Art. nr.    | Product weight | Product weight + box | Box size in cm |
|--|-------------|----------------|----------------------|----------------|
| BERG Ultim Weather Cover Extra 500 Black | 35.98.54.00 | 9.6 kg         | 10.5 kg              | 57x21x38       |





# BERG [\_]LTIM ELITE ACCESSORIES

#### The very best trampoline

| Accessory       | Article     | Product weight | Product weight + box | Box size in cm |
|-----------------|-------------|----------------|----------------------|----------------|
| BERG Anchor set | 35.99.10.00 | 1.4 kg         | 1.5 kg               | 30x10x10       |



 Secure your trampoline more firmly with this anchor set for even more safety.



